



# LS-R314 Wireless DTU

# User Manual



Contact: Sunny

Whats APP: 008613826574847

Skype: lensen-tech@outlook.com

Email: sunny@lensen-tech.com

Web: <u>www.lensen-tech.com</u>

Address: Xixiang, Bao'an, Shenzhen, China

Manufacture: Lensen Technology Co., Ltd

### **1. General Introduction**

Contact: Sunny

Phone: 86-13826574847



LS-R314 wireless DTU, transmission distance reaches 3km LOS, with small size, plastic enclosure, high reliability, it is widely used for wireless communication between PLC and PC/HMI.

LS-R314 supports wireless communication between Siemens S7-200, S7-300 series PLC, Schneider PLC, Mitsubishi PLC, ABB PLC etc. It supports Modbus protocol, including Modbus ASCII and Modbus RTU protocol, PPI protocol. LS-R314 DTU can also connect with transducer, HMI or other RS485 devices. It supports point to point, point to multi-points wireless data transmission.

Wireless solution has the advantage of keep users from wiring cables in dangerous field, easy to set up, no need wire cable, shorten projects time and maintenance cost. It is a reliable and competitive solution.

## 2. Application Field

\* To collect PLC/HMI for wireless data transmission

\* Pressure, flow rate, temperature etc data collections, wireless transmission and control in water/waste water treatment field

\* Wind speed, rainfall, humidity etc data collection, wireless transmission and control at whether monitoring station

\* Temperature, humidity, concentrations of CO2 etc data collection, wireless transmission and control in agriculture greenhouse

\* AGV wireless monitoring and control

Frequency	433MHz or 450MHz, 470MHz		
Power Output	1W (3000m LOS)		
Protocol support	Standard Modbus or PPI		
Power supply	9-36V DC usually use 24V DC or 12V DC		
Interface	RS-485		
Channel No.	16 channels default		
Temperature	$-35^{\circ}C \sim +75^{\circ}C$ (industrial)		
Dimension	80×60×30(mm) exclude antenna		


### **3. Technical specification**

### 4. Application examples


Contact: Sunny



# HMI and PLC wireless communication

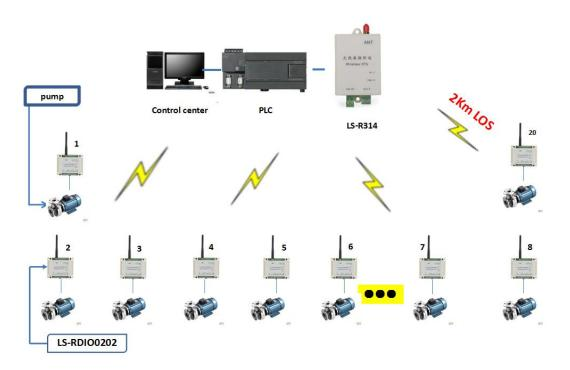


# PLC wireless collect meters' RS485 data

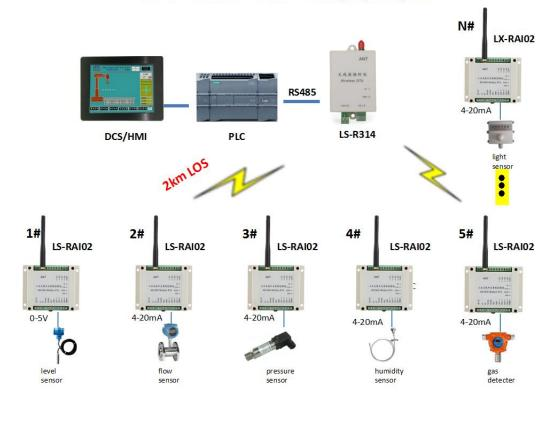




#### Wireless Pump Control System



PLC wireless collect sensors' analog input signals



Contact: Sunny

Phone: 86-13826574847



### 5. LS-R314 DTU networking

For point to mufti-points communication

1) If your devices don't have ID, when one module transmits, all the others can

receive the data. For example, there are A, B, C, D 4 modules.

When A sends data, the modules B, C, and D can all receive.

When B sends data, the modules A, C and D can all receive.

When C sends data, the modules A, B and D can all receive the data.

When D sends data, the modules A, B and C can all receive the data.

2) If you hope only the specific module can receive data. We accept polling method.

Please set ID for your devices. Master will inquire slaves time by time, only the slave

with specific ID can receive your data.

3) If your device really can not set ID. We can set ID for modules.

When you program serial port, please note it is half-duplex and there is wireless transmission delay.

## 6. LS-R314 DTU Notice in real application

### LS-R314 wireless DTU's delay time.

Wireless products have a delay time. Different RF baud rate causes different delay time. Please refer the specific delay time below:

RF Date Rate	Delay	RF Date Rate	Delay
(bps)	Ts(mS)	(bps)	Ts(mS)
1200	90	9600	12
2400	48	19200	6
4800	24		

### LS-R314 DTU error correction method

To promise your system stable and reliable, we suggest you add check or CRC to re-transmit data if there is error.

### LS-R314 DTU's transmission method for big data package

In theory, LS-R314 can transmit not limit data package, but we don't suggest you to transmit too big data package. We suggest each package less than 120B, better 60-100B. Also we suggest your program use ARQ to resend the package with error. For example, we suppose the real communication BER is 10-4, and user needs to send a 1KB file (10000bit), if you transmit via 1 package, in theory, there will be 1bit error in every receiving time, So this 1KB file can not transmit correctly all the time. Contact: Sunny Phone: 86-13826574847 Email: sunny@lensen-tech.com



If you can divide the 1KB files into 10 packages, each package transmit 100B, in theory, there might be error after you send 10 packages. Module will re-send that package via ARQ. Though, we send 1 more package and the whole efficiency reduce, but this can promise all data can be received correctly.